

Ambience beyond expectation

The Reflex fire range couples advanced technology with ultra-lifelike logs to create a gas flame effect almost indistinguishable from a woodburning fire.

Offering the ultimate in gas fire realism, Reflex fires can be selected in portrait, landscape, single and multi-sided versions - with a choice of styling options to suit your home.









Peace of Mind

Quality and Innovation of the Highest Standard

When you choose Gazco, quality and innovation are assured. From traditional models to contemporary designs, we are committed to creating the ultimate flame-effect gas and electric fires. Our research and development laboratories are amongst the most advanced in the world, ensuring that the very latest technologies are incorporated into our appliances.

Gazco is an ISO9001 and ISO14001 accredited company. Our rigorous quality control system ensures that all our appliances are safety checked and that they comply with the appropriate regulations, with all fires in this brochure bearing the CE mark. Similarly, our environmental management systems ensure we work in a sustainable manner, whilst endeavouring to protect the environment by minimising any possible impact from our operations.

With over 30 years of proven experience building quality Gas fires, you can be confident that when you select a Gazco fire, you are getting the best of British design, engineering and manufacturing.



Five Year Extended Warranty

Your Gazco Expert Retailer will provide you with a Two Year Warranty for your new Reflex gas fire. This can be extended to a Five Year Warranty by registering your fire with Gazco.

Please note, these warranties exclude certain consumable parts. Fires purchased outside of Gazco's Expert Retailer

Network will carry a standard one year non-extendable warranty.

Full warranty terms and conditions are available to view at www.gazco.com.



Expert Retailer Network

We take great care to ensure that our fires are designed, tested and manufactured to the highest possible quality and safety standards. We are equally careful to make certain they are sold and installed correctly so you can enjoy years of pleasure from your fire.

Our products are only available from experienced, independent retailers who will be happy to show you a selection of models locally in their showrooms, often fully operational. These independent retailers will discuss your individual requirements both technical (such as sizing the heat output to your room and advising on your flue type) and design, to ensure that you select the most appropriate product for your home.

Our experienced retailers will also be able to advise on, or assist with, the installation process as well as help provide any after-sales support and servicing your appliance may require in the future. Whilst we encourage our retailers to promote fireplace products and their outlets via the internet, we do not believe suitable levels of customer care and satisfaction can be obtained from purchasing the product only online and we would strongly recommend that you consider this when undertaking your research and making a purchasing decision.

Furthermore, please be aware that we do not offer technical support (beyond our statutory responsibilities) to products bought via nationwide online sales, where this support would normally be offered by one of our qualified, independent retailers.

Find Your Expert Retailer

You can find your nearest expert retailer by visiting: www.gazco.com/find-a-retailer





Choosing your Reflex

Reflex 75T page 12



The versatile 75T suites modern or traditional settings alike, with a wide range of contemporary frames and classical stone mantel options.

Conventional or balanced flue versions ensure this fire can be installed with or without a chimney.



Square single sided fires

Reflex 105..... page 28



Nothing compares to inspiring presence of the landscape 105. The fire's expansive flame view can be enhanced with a range of stylish lining and surround possibilities to suit your tastes. Choose from conventional or balanced flue fires.



Landscape single sided fires

Reflex 75T Multi-sidedpage 36



Granting a panoramic view of the stunning flames, balanced flue Reflex multi-sided fires let you create a bespoke two-sided or three-sided fireplace.

Flames can be viewed from different angles, creating a unique focal point in your home.







Left facing fire

Three sided fire

Right facing fire



The very heart of the Reflex's design, the flame visuals have been meticulously crafted to mimic a real woodburning fire. Featuring three carefully positioned dual burners, flames dance and flow amongst the logs and can be set to either front only or front and rear flames, with either setting independently adjustable and infinitely variable. Whether you're in the mood for a lazy fire or a dramatic blaze, you choose the atmosphere you desire. Ensuring a crystal-clear flame view, all Reflex fires feature non-reflective glass for a flawless, open-fire aesthetic.

The natural beauty of burning wood logs is one of the most charming elements of a wood fire. Expert crafting techniques combined with cutting-edge technology make the Reflex log-effect indiscernible from natural logs - ensuring every minute detail of the wood's texture and grain is captured. Concealing the innovative dual burner system, this ultra-realistic fuel bed ensures an eye-catching centrepiece.

Encouraging intimate conversation and quiet reflection, a glowing hearth bathes the room in relaxing ambience and soft glow. The Reflex's innovative EmberLight bed combines adjustable LED lighting with glass ember-effects, creating an immersive



display which can be experienced with or without the flames letting you enjoy the Reflex's glow all year round.

Reflex Key Features

- Adjustable LED lighting effects
- Non-reflective glass for a crystal-clear flame view





- Optional smart phone or tablet control
- EcoFlex gas saving mode
- Natural Gas or LPG
- Conventional or balanced flue fires*
- Harmony¹⁰ Programmable Thermostatic Remote Control

See Reflex fires burning

The Reflex's spectacular flame visuals are impossible to capture in a still image. To truly experience this stunning fire range, view the Reflex video on our website.



GLASS





Putting the Reflex's array of features at your fingertips, the effortless control system lets you create your desired ambience in blissful harmony.



Harmony¹⁰ Control System

Gazco's Harmony¹⁰ control system lets you ignite, extinguish or adjust the height and heat of both the front and rear rear flame. You can also adjust the brightness of the ambient EmberLight LED fuel bed.



Giving you complete control over the Reflex's advanced

features, the handset lets you maintain your chosen room temperature or program the fire to a daily or weekly schedule to fit your lifestyle. You can also adjust the Reflex's EcoFlex gas saving mode, which modulates flame height by almost imperceptible degrees, lowering gas usage whilst maintaining the natural rise and fall of a real wood fire.

- Ignite/extinguish flames
- · Front and rear flame control
- Thermostatic Programmable Control
- Daily / Weekly programmable schedule
- EcoFlex gas saving mode
- EmberLight LED bed (with or without flames)



Reflex Myfire App Control

Reflex fires can be selected with optional Wi-Fi connectivity, which lets you use the Myfire app to control your fire from your smart phone or tablet device.

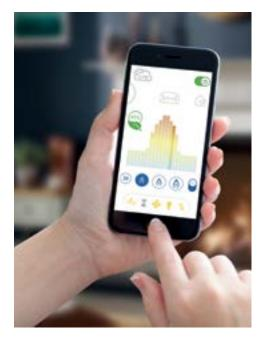
In addition to offering all of the features of the Harmony¹⁰ handset, including easy flame and LED lighting control as well as programmable and thermostatic modes, this innovative app provides even greater control over your Reflex fire.

EcoFlex Gas Saving

The Myfire app lets you fine tune the Reflex's EcoFlex gas saving mode, letting you switch between low medium and high settings that save 45%, 25% or 10% gas depending on your choice. You can also select the length of the EcoFlex cycle, with 15, 20 or 25 minute durations allowing you to choose the rhythm of the flames.

Unique Flame Profiles

For increased convenience, the Reflex app lets you save your fire's settings in up to four different profiles. Create profiles for different seasons or even just to suit your mood. Should you have more than one Reflex fire in your home, you can also use the Myfire profiles to control each fire from a single tablet or smart phone.









Styling your 75T to Suit

With a wealth of styling options to choose from, the Reflex lets you tailor your fire to your home

Surround Options

The Reflex 75T is ready for a frameless hole-in-the-wall, 'Edge' installation, but can be enhanced with any one of the distinctive frames for further styling possibilities. Reflex frames range from luxurious glass to sophisticated steel in a variety of designs and styles.

As well as the contemporary frame choices, the Reflex can also be combined with a number of elegant stone mantels, allowing you to create a beautiful, traditional fireplace with all the benefits of a cutting-edge gas fire.



Edge (frameless)

Verve XS



Evoke Steel



Evoke Glass



Icon XS



Stone Mantels

Key Details

	Conventional Flue	balariced Flue
Maximum Heat Output	8.0kW	8.3kW
Efficiency	Up to 76%	Up to 92%
Energy Efficiency Class	D	А

Conventional Flue

Lining Options

Creating a backdrop to the stunning flames, the Reflex's lining options let you choose the style of your fire and the atmosphere it will create.

Each lining option offers an entirely different aesthetic. From the depth-enhancing EchoFlame Black Glass to the natural Ledgestoneeffect; you can easily create a contemporary or traditional fireplace to suit vour décor.



Palancod Eluc

EchoFlame Black Glass



Ledgestone-effect Black Reeded





Brick-effect



Fluted Vermiculite

Edge

For pure, effortless style, the Reflex 75T can be installed as the frameless Edge. Seamlessly integrating with your interior, the stunning flame visuals and lifelike logs take centre stage.



Dimensions ^a

Width - 797mm Height - 711mm

Heat Output and Efficiency

See page 13

Stone Mantels

See pages 24-27



 $^\Delta$ Dimensions given are those overall visible upon installation.











Evoke Steel

Prominence and definition make the Evoke Steel a natural choice for creating additional presence.

Frame Dimensions

Width - 1117mm Height - 1034mm Depth - 42mm

Front & Rear Finish

Graphite

Heat Output and Efficiency





Evoke Glass

The contemporary Evoke Glass frame layers different materials to create a sophisticated, eye-catching surround. Choose from a White or Black glass front with a Graphite rear.



Frames Dimensions

Width - 1117mm Height - 1034mm Depth - 42mm

Front Finishes

Black Glass White Glass

Rear Finish

Graphite

Heat Output and Efficiency











Icon XS

The Icon XS frame adds a luxurious, contemporary finish, surrounding the fire with highly reflective black glass. Contrasting starkly with the glow of the flames, this frame choice enhances any interior with its chic, minimalist styling.

Frame Dimensions

Width - 1089mm Height - 1015mm Depth - 17mm

Finish

Black Glass

Heat Output and Efficiency





Verve XS

A contemporary frame choice with unmistakable flair, the Reflex 75T Verve XS makes a statement wherever it is installed. Featuring a subtly curving exterior finished in Graphite, this designer frame adds further impact to the Reflex's stunning flame visuals.



Frame Dimensions

Width - 1202mm Height - 1005mm Depth - 57mm

Finish

Graphite

Heat Output and Efficiency









Stone Mantels

The versatile Reflex 75T Edge can be combined with any one of Gazco's six stone mantels, matching slip sets and optional hearths for a traditional fireplace aesthetic. Choose from either Limestone or Antique White Marble for an elegant and inspiring centrepiece.



Victorian Corbel



Claremont





Georgian Roundel



Sandringham



Cavendish Bolection



Grafton

All mantels are shown with matching slip sets and optional hearths. See page 41 for more information.

Stone Mantels (continued)

Gazco's collection of high-quality limestone and antique white marble mantels enhance the Reflex 75T Edge with their beautiful and natural features. Each piece is truly unique, with naturally occurring veining, subtle tonal differences and even small fossils present in the limestone.







Reflex 75T Edge with Ledgestone-effect lining. Shown with Cavendish Bolection limestone mantel and matching slip set.

Top right: Victorian Corbel antique white marble mantel detail. Bottom Right: Sandringham natural limestone mantel detail.



Tailoring your 105 to your interior

A suite of styling possibilities lets you personalise your fire to your specifications

Frames and surrounds

The Reflex 105 is designed as an Edge fire, for a hole-in-the-wall installation that seamlessly integrates with your interior.

For added presence, various surround options transform and enhance the 105's landscape proportions. The Icon XS adds a shimmering black glass frame, whilst the two luxurious stone Sorrento surrounds offer a striking yet minimalist take on the fireside.



Edge (frameless)



Sorrento - Graphite Granite



Icon XS



Sorrento - Limestone

Key Details

	Conventional Flue	Balanced Flue
Maximum Heat Output	9.5kW	10.2kW
Efficiency	Up to 76%	Up to 92%
Energy Efficiency Class	D	А

Lining Options

Three lining choices let you set the stage for the 105's spectacular flame visuals.
Ledgestone and Brick-effect linings offer a classical backdrop that offsets the fire's modern looks. The striking EchoFlame Black Glass reflects the flames on all sides for a deeper picture.



EchoFlame Black Glass



Ledgestone-effect



Brick-effect

Reflex 105

Edge

Surrounded only by your interior décor, the 105 Edge provides the ultimate in contemporary fireside ambience, with nothing but the expansive flame picture on show.



Dimensions ^a

Width - 1134mm Height - 552mm

Heat Output and Efficiency

See page 42

 $^\Delta$ Dimensions given are those overall visible upon installation.









Reflex 105

Icon XS

Composed of four pieces of geometrically positioned black glass, this designer frame adds enhanced definition to the 105's stunning flame picture.

Frame Dimensions

Width - 1443mm Height - 861mm Depth - 24mm

Heat Output and Efficiency





Reflex 105

Sorrento

Presenting contemporary style with a nod to classic fireside aesthetics, the Sorrento stone options offer a modern take on traditional mantel designs. Clean lines and minimal detailing emphasise the natural stone, which is available in Graphite Granite or Limestone.



Surround Dimensions

Width - 1530mm Height - 801mm Depth - 200mm

Heat Output and Efficiency











Reflex 75T Multi-sided Fires

Reflex two-sided and three-sided fires grant an unparalleled view of the stunning flame visuals, which can be viewed from almost anywhere in the room.

Corner or Three-sided Options

These elegantly contemporary fires allow for a beautifully bespoke fireplace, whether positioned centrally or in the corner of the room. The two-sided 75T-2 is designed for corner installations and can be selected in either right or left corner versions to suit your home. The 75T-3's panaromic display offers stunning views from any angle, with three sides showing the deep log composition and dancing flames.

Lining Options

Both the 75T-2 and 75T-3 can be customised with three different lining options. Each add a stunningly different aesthetic to the fire. EchoFlame Black Glass enhances visuals by reflecting the flames and deepening the view. For a more classical look, the Ledgestone-effect and Brick-effect linings offer an elegant backdrop to the rolling flames.



EchoFlame Black Glass







Ledgestone-effect

Key Details

Maximum Heat Output	8.7kW
Efficiency	Up to 92%
Energy Efficiency Class	А
Flue Type	Balanced Flue



Reflex 75T

Multi-sided Fires

Whether you select the 75T-2 for a left or right corner fire or the 75T-3 for an eye-catching three-sided fire, these multi-sided models create a designer fireplace that will become the heart of your home.



Dimensions

Width - 900mm Height - 705mm Depth - 280mm

Max. Heat Output

8.7kW

Efficiency

92%

Efficiency Class

Α







Technical Information

REFLEX 75T FIRE INFORMATION

	Product Code	Flue Type	Gas Type	Heat Input	Heat Output	Energy Effiiency Class	Efficiency	Lining
	191-029	Conventional flue	Nat. Gas	11.5kW	7.9kW	D	76%	Black Reeded
	191-412	Conventional flue	LPG	11.5kW	8.0kW	D	76%	Black Reeded
	191-033	Conventional flue	Nat. Gas	11.5kW	7.9kW	D	76%	Fluted Vermiculite
	191-424	Conventional flue	LPG	11.5kW	8.0kW	D	76%	Fluted Vermiculite
	191-045	Conventional flue	Nat. Gas	11.5kW	7.9kW	D	76%	Brick-effect
	191-435	Conventional flue	LPG	11.5kW	8.0kW	D	76%	Brick-effect
	191-062	Conventional flue	Nat. Gas	11.5kW	7.9kW	D	76%	Black Glass
	191-459	Conventional flue	LPG	11.5kW	8.0kW	D	76%	Black Glass
	191-051	Conventional flue	Nat. Gas	11.5kW	7.9kW	D	76%	Ledgestone-effec
	191-448	Conventional flue	LPG	11.5kW	8.0kW	D	76%	Ledgestone-effec
X	191-082	Balanced flue	Nat. Gas	10.0kW	8.3kW	А	92%	Black Reeded
	191-471	Balanced flue	LPG	9.8kW	8.3kW	А	92%	Black Reeded
	191-094	Balanced flue	Nat. Gas	10.0kW	8.3kW	А	92%	Fluted Vermiculite
	191-487	Balanced flue	LPG	9.8kW	8.3kW	А	92%	Fluted Vermiculite
X	191-106	Balanced flue	Nat. Gas	10.0kW	8.3kW	А	92%	Brick-effect
	191-490	Balanced flue	LPG	9.8kW	8.3kW	А	92%	Brick-effect
X	191-127	Balanced flue	Nat. Gas	10.0kW	8.3kW	А	92%	Black Glass
	191-528	Balanced flue	LPG	9.8kW	8.3kW	А	92%	Black Glass
X	191-111	Balanced flue	Nat. Gas	10.0kW	8.3kW	А	92%	Ledgestone-effec
	191-512	Balanced flue	LPG	9.8kW	8.3kW	А	92%	Ledgestone-effec

All fires shown with the symbol opposite have the advantage of not normally requiring an air vent* where the air permeability is greater than 5.0m3/hr/m2. See page 45 for more details.

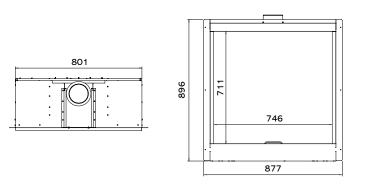
REFLEX 75T ACCESSORIES

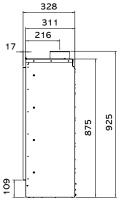
Product Code	Description
991-021	Black Reeded Lining Set - 75T Conventional Flue
991-044	Fluted Vermiculite Lining Set - 75T Conventional Flue
991-005	Brick-effect Lining Set - 75T Conventional Flue
991-076	Black Glass Lining Set - 75T Conventional Flue
991-138	Ledgestone-effect Lining Set - 75T Conventional Flue
934-037	Black Reeded Lining Set - 75T Balanced Flue
934-062	Fluted Vermiculite Lining Set -75T Balanced Flue
934-077	Brick-effect Lining Set - 75T Balanced Flue
934-091	Black Glass Lining Set - 75T Balanced Flue
934-086	Ledgestone-effect Lining Set - 75T Balanced Flue
999-055	Wi-Fi Control Kit (suitable for new fires at time of purchase)
928-315	Chimney Renovation Kit (Balanced Flue Only)

REFLEX 75T FRAME OPTIONS

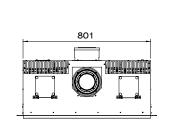
			Fran	Frame Size (mm)			
Product Code	Description	Frame Finish	W	h	d		
934-213	Verve XS	Graphite	1202	1005	57		
934-245	Evoke Glass	Black Glass front & Graphite rear	1117	1034	42		
934-264	Evoke Glass	White Glass front & Graphite rear	1117	1034	42		
934-281	Evoke Steel	Graphite front & rear	1117	1034	42		
934-371	Icon XS	Black Glass	1089	1015	17		

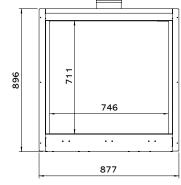
REFLEX 75T CONVENTIONAL FLUE DIMENSIONS (MM)

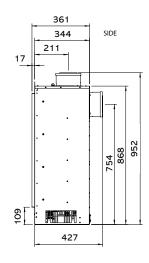




REFLEX 75T BALANCED FLUE DIMENSIONS (MM)







The information on this page is to assist you in your choice of a suitable Gazco fire. This is not intended to be all the information required to install your fire. This can be obtained from your local Gazco retailer or you can download the full installation instructions from the Gazco website at www.gazco.com.

^{*}Requirements in the Republic of Ireland are different.



REFLEX 75T STONE MANTEL INFORMATION

Description	Frame Finish	W	h	d
Claremont (requires slip set)	Antique White Marble	1555	1143	190
Claremont (requires slip set)	Limestone	1555	1143	190
Cavendish Bolection (requires slip set)	Antique White Marble	1460	1320	207
Cavendish Bolection (requires slip set)	Limestone	1460	1320	207
Georgian Roundel (requires slip set)	Antique White Marble	1460	1082	200
Georgian Roundel (requires slip set)	Limestone	1460	1082	200
Grafton (requires slip set)	Antique White Marble	1415	1165	105
Grafton (requires slip set)	Limestone	1415	1165	105
Victorian Corbel (requires slip set)	Antique White Marble	1525	1170	250
Victorian Corbel (requires slip set)	Limestone	1525	1170	250
Sandringham (requires slip set)	Antique White Marble	1550	1220	227
Sandringham (requires slip set)	Limestone	1550	1220	227
	Claremont (requires slip set) Claremont (requires slip set) Cavendish Bolection (requires slip set) Cavendish Bolection (requires slip set) Georgian Roundel (requires slip set) Georgian Roundel (requires slip set) Grafton (requires slip set) Grafton (requires slip set) Victorian Corbel (requires slip set) Victorian Corbel (requires slip set) Sandringham (requires slip set)	Claremont (requires slip set) Claremont (requires slip set) Cavendish Bolection (requires slip set) Georgian Roundel (requires slip set) Georgian Roundel (requires slip set) Carafton (requires slip set) Antique White Marble Carafton (requires slip set) Carafton (requires slip set) Antique White Marble Carafton (requires slip set) Carafton (requires slip set) Antique White Marble	Claremont (requires slip set) Claremont (requires slip set) Limestone 1555 Cavendish Bolection (requires slip set) Antique White Marble 1460 Cavendish Bolection (requires slip set) Limestone 1460 Georgian Roundel (requires slip set) Antique White Marble 1460 Georgian Roundel (requires slip set) Limestone 1460 Grafton (requires slip set) Limestone 1415 Grafton (requires slip set) Antique White Marble 1415 Victorian Corbel (requires slip set) Antique White Marble 1525 Sandringham (requires slip set) Antique White Marble 1525	Claremont (requires slip set) Claremont (requires slip set) Claremont (requires slip set) Cavendish Bolection (requires slip set) Antique White Marble Ideo Ide

REFLEX 75T SLIP SETS INFORMATION

Slip sets are regired to install the Reflex 75T with any of Gazco's six stone mantels.

934-790	Slip set for Reflex 75T Stone Mantel	Antique White Marble	N/A	N/A	N/A
934-121	Slip set for Reflex 75T Stone Mantel	Limestone	N/A	N/A	N/A

REFLEX 75T HEARTH INFORMATION

934-241	Small Hearth for Stone Mantel	Antique White Marble	1524	53	228
934-193	Small Hearth for Stone Mantel	Limestone	1524	53	228
934-489	Large Hearth for Stone Mantel	Antique White Marble	1625	53	457
934-351	Large Hearth for Stone Mantel	Limestone	1625	53	457

SMALL & LARGE STONE HEARTHS





Gazco's selection of beautiful stone hearths include either small or large sizes in both Antique White Marble and Limestone options. The large size is styled with a stepped edge design whilst the small has a flush finish.

Technical Information

REFLEX 105 FIRE INFORMATION

Product Code	Flue Type	Gas Type	Heat Input	Heat Output	Energy Effilency Class	Efficiency	Lining
191-168	Conventional flue	Nat. Gas	13.9kW	9.5kW	D	76%	Brick-effect
191-636	Conventional flue	LPG	13.4W	9.4kW	D	76%	Brick-effect
191-182	Conventional flue	Nat. Gas	13.9kW	9.5kW	D	76%	Black Glass
191-659	Conventional flue	LPG	13.4kW	9.4kW	D	76%	Black Glass
191-177	Conventional flue	Nat. Gas	13.9kW	9.5kW	D	76%	Ledgestone-effect
191-643	Conventional flue	LPG	13.4kW	9.4kW	D	76%	Ledgestone-effect
191-223 ^	Balanced flue	Nat. Gas	12.0kW	9.9kW	А	92%	Brick-effect
191-745 ^	Balanced flue	LPG	12.0kW	10.2kW	А	92%	Brick-effect
191-245 ^	Balanced flue	Nat. Gas	12.0kW	9.9kW	А	92%	Black Glass
191-776 ^	Balanced flue	LPG	12.0kW	10.2kW	А	92%	Black Glass
191-236 ^	Balanced flue	Nat. Gas	12.0kW	9.9kW	А	92%	Ledgestone-effect
191-760 ^	Balanced flue	LPG	12.0kW	10.2kW	А	92%	Ledgestone-effect



All fires shown with the symbol opposite have the advantage of not normally requiring an air vent* where the air permeability is greater than 5.0m3/hr/m2. See page 45 for more details.

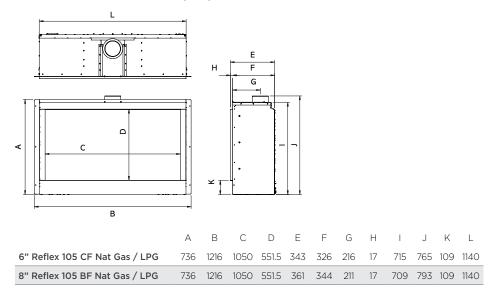
REFLEX 105 ACCESSORIES

==;;	7.00000020			
Product Code	Description			
991-351	P1-351 Brick-effect Lining Set - 105 Conventional Flue			
991-393	Black Glass Lining Set - 105 Conventional Flue			
991-364	Ledgestone-effect Lining Set - 105 Conventional Flue			
991-447	Brick-effect Lining Set - 105 Balanced Flue			
191-495	Black Glass Lining Set - 105 Balanced Flue			
991-461	Ledgestone-effect Lining Set - 105 Balanced Flue			
999-055	Wi-Fi Control Kit (suitable for new fires at time of purchase)			
999-019	Reflex 105 Chimney Renovation Kit (Balanced Flue Only)			

REFLEX 105 FRAME OPTIONS

			Frame Size (mm)			
Product Code	Description	Frame Finish	W	h	d	
934-334	Icon XS	Black Glass	1443	861	24	
934-653	Sorrento	Graphite Granite	1530	801	200	
934-501	Sorrento	Natural Limestone	1530	801	200	

REFLEX 105 DIMENSIONS (MM)



^{*} Requirements in the Republic of Ireland are different.

[^] Requires 8" flue system.

Technical Information

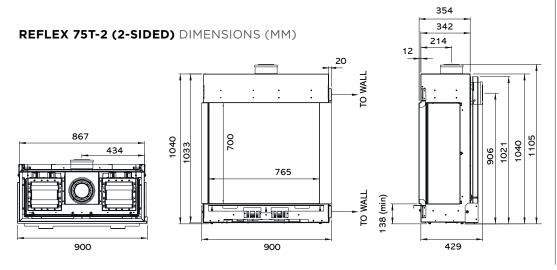
REFLEX 75T-2 (2-SIDED) FIRE INFORMATION

	Product Code	Corner	Flue Type	Gas Type	Heat Input	Heat Output	Efficiency Class	Efficiency	Lining
	191-020	Left Facing	Balanced flue	Nat. Gas	10.5kW	8.7kW	А	92%	Brick-effect
	191-645	Left Facing	Balanced flue	LPG	10.0kW	8.5kW	А	92%	Brick-effect
	191-088	Right Facing	Balanced flue	Nat. Gas	10.5kW	8.7kW	А	92%	Brick-effect
	191-690	Right Facing	Balanced flue	LPG	10.0kW	8.5kW	А	92%	Brick-effect
X	191-058	Left Facing	Balanced flue	Nat. Gas	10.5kW	8.7kW	А	92%	Ledgestone-effect
	191-662	Left Facing	Balanced flue	LPG	10.0kW	8.5kW	А	92%	Ledgestone-effect
	191-101	Right Facing	Balanced flue	Nat. Gas	10.5kW	8.7kW	А	92%	Ledgestone-effect
	191-703	Right Facing	Balanced flue	LPG	10.0kW	8.5kW	А	92%	Ledgestone-effect
	191-071	Left Facing	Balanced flue	Nat. Gas	10.5kW	8.7kW	А	92%	Black Glass
	191-674	Left Facing	Balanced flue	LPG	10.0kW	8.5kW	А	92%	Black Glass
	191-113	Right Facing	Balanced flue	Nat. Gas	10.5kW	8.7kW	А	92%	Black Glass
	191-725	Right Facing	Balanced flue	LPG	10.0kW	8.5kW	А	92%	Black Glass

All fires shown with the symbol opposite have the advantage of not normally requiring an air vent* where the air permeability is greater than 5.0m3/hr/m2. See page 45 for more details.

REFLEX 75T-2 (2-SIDED) ACCESSORIES

Product Code	Description			
991-218	91-218 Brick-effect Lining Set - 75T-2 (2-sided) Balanced Flue			
991-224	Ledgestone-effect Lining Set - 75T-2 (2-sided) Balanced Flue			
991-256	Black Glass Lining Set - 75T-2 (2-sided) Balanced Flue			
999-055	Wi-Fi Control Kit (suitable for new fires at time of purchase)			
928-315	Chimney Renovation Kit (Balanced Flue Only)			



REFLEX 75T-3 (3-SIDED) FIRE INFORMATION

	oduct ode	Flue Type	Gas Type	Heat Input	Heat Output	Energy Effiiency Class	Efficiency	Lining
(2) 19	1-037	Balanced flue	Nat. Gas	10.5kW	8.7kW	А	92%	Brick-effect
(2) 19	1-571	Balanced flue	LPG	10.0kW	8.5kW	А	92%	Brick-effect
(2) 19	1-041	Balanced flue	Nat. Gas	10.5kW	8.7kW	А	92%	Ledgestone-effect
(2) 19	1-584	Balanced flue	LPG	10.0kW	8.5kW	А	92%	Ledgestone-effect
(2) 19	1-056	Balanced flue	Nat. Gas	10.5kW	8.7kW	А	92%	Black Glass
(2) 19	1-595	Balanced flue	LPG	10.0kW	8.5kW	А	92%	Black Glass

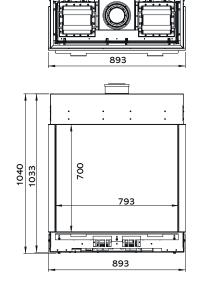
All fires shown with the symbol opposite have the advantage of not normally requiring an air vent* where the air permeability is greater than 5.0m3/hr/m2. See page 45 for more details.

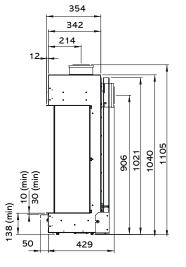
REFLEX 75T-3 (3-SIDED) ACCESSORIES

Product Code	Description
991-166	Brick-effect Lining Set - 75T-3 (3-sided) Balanced Flue
991-174	Ledgestone-effect Lining Set - 75T-3 (3-sided) Balanced Flue
991-202	Black Glass Lining Set - 75T-3 (3-sided) Balanced Flue
999-055	Wi-Fi Control Kit (suitable for new fires at time of purchase)
928-315	Chimney Renovation Kit (Balanced Flue Only)

REFLEX 75T-3 (3-SIDED) DIMENSIONS (MM)

867

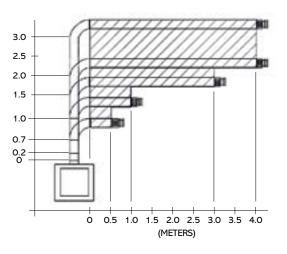




Balanced Flue Options

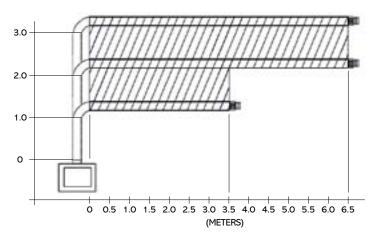
Gazco offers a comprehensive range of balanced flue system components. Please refer to our dedicated Concentric Flue System brochure and individual product instruction manuals, which can be viewed online at www.gazco.com. Please note that the Reflex 105 BF has been designed with a flue collar size of 8", whereas the Reflex 75T BF has a flue collar of 6".

UP AND OUT KIT FOR 6" REFLEX 75T. 75T-3 & 75T-2



8" TOP FLUE UP AND OUT KIT FOR REFLEX 105

This product is designed for and requires an 8" flue system for greater installation flexibility with the Top flue Up and Out kit. It is essential when ordering additional parts to consult the table in the instructions for the relevant part numbers.

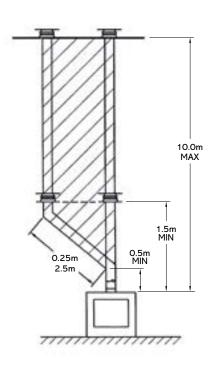


TOP FLUE VERTICAL KITS

FOR 6" REFLEX 75T, 75T-3, 75T-2 AND 8" REFLEX 105

PLEASE NOTE:

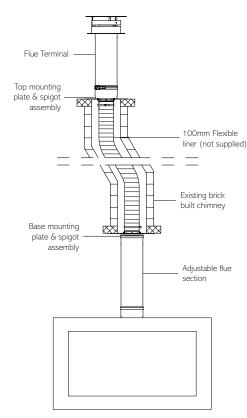
This Reflex 105 Vertical Kit includes an 8" to 6" flue adapter. It is essential when ordering additional parts to consult the table in the instruction manual for the relevant part numbers, which can be found at www.gazco.com.



CHIMNEY RENOVATION KITS

FOR 6" REFLEX 75T, 75T-3, 75T-2, & 8" 105

This innovative kit allows balanced flue Reflex fires to be installed into an existing fireplace opening. Using the kit, all Reflex fires have the option of a two-liner installation. In addition, Reflex 75T and 105 fires also have the option of a single liner, which uses the masonry chimney to bring in air. Please note, due to their different flue collar sizes, Reflex 75T and 105 balanced flue fires require different renovation kits. Your retailer will be able to advise on your specific requirements.



Air Ventilation for gas fires

To comply with gas appliance installation regulations, all conventional flue Reflex fires require additional ventilation into your room. All fires shown with the symbol opposite have the advantage of not normally requiring an air vent* where the air permeability is greater than 5.0m3/hr/m2. Please consult either your Gazco retailer or the Gazco Technical Information on our website **www.gazco.com** to confirm the ventilation required. Please be aware that balanced flue models still require adequate enclosure venting of warm air back into the room, as explained below.

*Requirements in the Republic of Ireland are different.

Colours / Flame pictures

Owing to variations in studio lighting & printing inks, the finishes/colours of fires illustrated in this brochure may differ slightly from actual models. Before purchasing, please ask your retailer to show you finish samples.

All flame pictures shown in this brochure are taken from real fires. Please note however that flame pictures will vary depending on flue conditions and surrounding geographical features. Some of the photography in this brochure may not comply with the requirement of the latest building regulations given as these are subject to constant change. You should always check your proposed installation arrangement with a qualified gas installer before proceeding.

Installation and Safety

Gazco gas fires must be fitted by a qualified gas installer (Gas Safe registered in the United Kingdom or Bord Gáis registered in the Republic of Ireland) who should also verify the proposed site conditions are fully suitable for the product selected. Complete installation instructions for many models can be obtained prior to purchase by viewing or downloading them from www.gazco.com.

When designing your own installation, please also observe the minimum distance to combustible materials as stated in the installation instructions.

Please note that all parts of these fires, particularly the glass panel in the door, become extremely hot during operation and can result in serious injury and burns if touched. It is therefore recommended that a fireguard complying with BS 8423:2002 is used in the presence of young children, the elderly or infirm.

Balanced Flue Convected Warm Airflow

Balanced flue models heat the room with convected warm air via the chimney breast or enclosure into which the appliance is installed. The void around the fire must be ventilated at both low and high levels on both sides to prevent heat build up. These vents take cold air from the room and return it back into the room. Care must be taken to comply with clearance to combustible materials as detailed in the instruction manual.



View real life installations and submit your review at gazco.com/customershowcase

Also available from Gazco

In addition to the Reflex range shown in this brochure, Gazco offers an extensive portfolio of strikingly realistic gas and electric products. These stylish fires and stoves can be found in our other dedicated brochures.





Whether your taste is contemporary or traditional, there is a Gazco product to suit your home. Gazco's electric range spans anything from the classic-styled freestanding stove, to the ultra-modern colour-changing flames of a hang-on-the-wall electric fire. Our gas fire and stove collection brings a wealth of realistic flames, high efficiency heat, and installation versatility to suit your needs.

You can view the full range of our gas and electric stoves and fires at www.gazco.com.









Gazco Limited, Osprey Road, Sowton Industrial Estate, Exeter, Devon, England EX2 7JG Trade Sales: 01392 261999 • Export Sales: +44 1392 261990 • E-mail: info@gazco.com

www.gazco.com f 500







Gazco gratefully acknowledges the assistance of the following companies with photographic settings:

www.furniturevillage.co.uk; www.romo.com; www.debenhams.com; www.eclectique.co.uk; www.theorangetree.co.uk; www.justshutters.co.uk; www.homebase.co.uk; www.lauraashley.com; www.faginsantiques.com; www.nestinteriors.com; www.graceandgloryhome.co.uk; www.stbridgetnurseries.co.uk; www.ashorejewellery.co.uk; www.johnlewis.com; www.wayfair.com; www.veryvintagehire.co.uk; www.carpetright.co.uk; www.stovax.com www.easyart.com; www.beachbros.co.uk; www.birlea.com; www.originalstyle.com; www.carpertright.com; www.amtico.com; www.chunkymonkeyfurniture.co.uk; www.wallsandfloors.co.uk; www.desenio.co.uk; www.ikea.com

Paper sourced from sustainable forests and printed using vegetable based inks • @ All material copyright Gazco Ltd 2020 E & O E • A member of the Stovax group

Find Your Expert Retailer

You can find your nearest retailer by visiting: www.gazco.com/find-a-retailer



Your Gazco stockist:	£2.00
	Ref: REFLEXBRO0720

Gazco pursue a policy of continuous product improvement, therefore, whilst our products are correct at the time of the photography, we reserve the right to make alterations and amendments. Exact product details should be discussed with your retailer at the time of purchase.