

# The definition of hygis

# **CONTENTS**

History	4
Morsø makes homelife better	6
The original cast iron stove	8
8800 series	1C
8200 series	12
8100 series	14
7900 series	16
7600 series	18
7400 series	20
6800 series	22
6643	24
6100 series	26
4340	28
3610	30
1630	31
7110	32
2110	33
3400 series	34
3100 Badger series	35
2B Classic	36
S50-40	38
DB15	39
1412 - 1442 Squirrel	40
1410 Squirrel	42
1430/35 Squirrel	43
S11-series	44
Ø-series	46
Inserts	48
Pellet Stoves	52
Technical Details	54
Environment	76
Hearth pads	78
Accessories	82



#### A LONG HISTORY - TOLD IN BRIEF


The history of Morsø Jernstøberi dates all the way back to 1853, when business graduate, N. A. Christensen, started his own iron foundry on the Limfjord island of Mors. In the first few years, the small handful of employees manufactured everything from barn windows and memorial crosses to cooking stoves, pots and pans.

However, N. A. Christensen wasn't just your usual business man. With his well-honed talent for good business and his many creative and forward-thinking ideas, he quickly succeeded in turning the company into one of the country's leading iron foundries, and towards the close of the century, Morsø's cast goods were well-known throughout the country. Especially the popular solid fuel stoves and cooking stoves, which had now become the company's most important brand.

#### Royal warmth

At the turn of the century, Morsø began supplying heating systems to churches, schools and a number of public buildings, including the state railways and various ministries. And at the start of the 1900s, the popular imperial-style stoves found their way into the royal apartments at Amalienborg. In 1915, various stoves had already been supplied to the palaces at Amalienborg and to several other royal residences, and the company was therefore bestowed the prestigious title of Purveyor to His Majesty the King by King Christian X. Later, in 1969, the title was changed to Purveyor to the Royal Danish Court.















#### Always in front

Right from the earliest years, development and innovation have been an important driving force for Morsø Jernstøberi. Various history-making products and principles have, therefore, put the beautiful island in Limfjord on the map. For example, the convection principle, which at the turn of the new century was developed in cooperation with other foundries, and which has set completely new standards on how efficiently and especially how comfortably we can heat our homes with a solid fuel stove.

When central heating and, therefore, radiators began

to make their mark in Danish homes in the 1950s, the solid fuel stove was out of fashion. But Morsø showed once again that it had its finger on the pulse, when the revolutionary open fireplace stove, the 1122, was launched. In so doing, Morsø opened up a completely new market and a completely new way of making life warmer. In two senses of the word.

In summary, Morsø has, step by step, led the way in both new designs and new ways of combining form and function; efficiency with beauty and comfort – and also in recent years with environmental awareness.



#### MORSØ MAKES HOME LIFE BETTER

For more than 160 years, Morsø has spread warmth through our homes, creating special moments of pure happiness, closeness, peace of mind and comfort. When you eventually put this catalog down, the likelihood is you'll be sold. You'll have fallen for Morsø's timeless look. You'll have fallen in love with cast iron's unique properties. And you'll be convinced of our products' obvious advantages for the environment.

But believe us – when you describe your relationship with your Morsø in the future, it won't be the design, the cast iron or its green-friendly impact which will fuel your fondness. By then, it has been an indispensable part of your home. A trusty source of heat, you will love for ease of operation, and the glow of the fire. To choose a Morsø stove, a Morsø pot or an outdoor oven is, in other words, to make a choice for life.



#### Morsø Outdoor living - Feel at home outside

With Morsø Outdoor living we turn up the heat on entertaining outdoors. We have developed a unique collection that makes outdoor living more comfortable, more beautiful and dare we say it more decadent. Yes at Morsø we love fire. We love the way everyone is naturally drawn toward the fascinating, seductive dancing flames. Based on strong traditions, we have created an innovative outdoor world for you, your family and your friends to enjoy, time and time again.

#### Morsø Cooking & Dining

Going back 160 years Morsø has created cookware in cast iron and demonstrated its superiority as a material for the noble art of cooking over many decades. Morsø has now produced a new stylish series of cook ware in functional cast iron pots and pans in beautiful Scandinavian design. We want to make home life better.



#### THE ORIGINAL CAST IRON STOVE

If you asked 100 random Danish people to name a make of stove, more than 90 of them would without doubt say "Morsø". With good reason. For generations, Morsø has been the quintessence of a Danish stove. Timeless and modern at the same time.

### WORTH KNOWING ABOUT CAST IRON

All stoves want to expand as they get hot. However, cast iron has a thermal tension, which makes the material especially well suited to changing temperatures. The result is that a Morsø cast-iron stove will burn the same tomorrow as it does today.

Morsø's cast iron stoves are not welded but are bound with gasket materials and the plates are bolted together. This gasket material will cushion the expanding plates, for less stress on the castings and will insure that the air tight integrity of the seems is maintained so that there will be less maintenance over the life of the stove.

Cast iron is highly resistant to overheating.

The thickness of the cast iron we use at Morsø ensures that our cast iron stoves retain the heat for a long time.

The ability of cast iron to distribute the heat is high. This means that the heat from a Morsø cast-iron stove always feels comfortable and pleasurable to be near to.

You receive a 10-year guarantee against casting faults and other production faults according to Morsø's warranty conditions.

## THE 8800-SERIES

The **Morsø 8800** series is one of the most powerful Morsø stoves. Tall and handsome in cast iron, this trusty source of comfort will spread warmth and comfort time and again. It can be supplied with a pedestal plinth, with a drawer or an open plinth with space for firewood. The door handle stays cool during use, and the door is self-closing and easy to operate. da selbstschließend.



8842 - Log Drawer



8848









## THE 8200-SERIES

The Morsø 8200, with its spectacular view of the flames, has been further developed from the highly popular Morsø 8100 stove series and is guaranteed to make an impression with its top performance and stylish and modern look. The Morsø 8200 stands out with elegance and lightness in the room, while the log store acts as a decorative base for the stove. The beautiful view of the flames is emphasised by the gold-tinged vermiculite, cast with the legendary Morsø squirrel on the baffle. Morsø 8229 and Morsø 8259 is equipped with a baking oven, which can be used for cooking and heating up various dishes.



8229 - Bake Oven

## **THE 8100-SERIES**

The Morsø 8100-series comprises 3 cast-iron stoves, which set new standards in stove design both in terms of functionality and aesthetics. The stove has a clean and simple design, where the combination of soft, rounded contours and simple details give the stove a light and timeless look. This guarantees you a classically beautiful stove that will last for decades, while the cast iron's raw and living structure will provide both a rustic and exclusive tone. The flexibility of working with cast iron has enabled us to design a number of details for the stove, which will warm your spirit not just your home. The stove's large glass area provides a feeling of watching an open fire. An optional outside air kit is available for all three models.



8140



8142 - Log Drawer







# **THE 7900-SERIES**

With the Morsø 7900-series, Morsø has worked with the designer Monica Ritterband to develop and create a new series of cast iron wood-burners, whose functionality and design suit any home - and of course with quality as the key. The Morsø 7900-series is an innovative design based on a modular system, that makes it possible to customise each wood-burning stove to suit individual needs, both in terms of design and functionality.









7948



7943 plain base



7943 Log Drawer



7990 Plain base / Log Drawer



7990 Log Storage

## **THE 7600-SERIES**

The **Morsø 7600**-series has its own unique character – its spherical shape, feminine transitions and the large door glass. These unique design elements provide the stove with a personal style and a soft organic touch, yet still produced in the robust and almost indestructible material cast iron. The **Morsø 7600** wood burning stove is a work of art not unlike a living being, warming your house, your body and soul.





7642



7644





## **THE 7400-SERIES**

Morsø 7400-series takes the best qualities of modern wood burning stoves and uses them to give the consumer a modern take on a classic design. At the same time the series celebrates Morso's 160th anniversary and, for the first time presents the newly redesigned "Squirrel" motif. This motif decorates the matt black side of the stove and emphasizes the quality finish whilst celebrating our 160 year history as the leading manufacturer of high quality wood burning stoves.



7440



7442 - Log Drawer



7443 - Plain Base



7443 - Log Storage



7470 - Wall



7493 - Log Storage





## THE 6800-SERIES

The Morsø 6800-series is Morsø's well-loved ellipse cast iron stove with an elegant rounded-off top that emphasises its organic shape. The beautiful rustic cast iron suits and enhances any home. Deep in the heart of the stove the famous squirrel can be seen, bringing joy and warmth with the aid of the flames. The door handle stays cool during use, and conceals an elegant solution with a self-closing door.














## THE 6600-SERIES

With the **Morsø 6600 series** of stoves, the renowned Morsø brand has successfully produced a stove that sets entirely new standards and captivates onlookers with a surprising elegance and lightness. What's more, the view of the flames is bigger than it has ever been before. The stoves elliptical shape is complimented by a unique double door maximising the glass area. This provides a spectacular 180 degree view of the flames. The beautiful view of the flames is further enhanced by the gold tinted vermiculite that, like the stoves internal background view, is decorated with the legendary Morsø squirrel on the baffle – proof that this is a genuine Morsø stove.







6140



6141




6143 - Plain Base



6143 - Log Storage







The Morsø 3600 radiant stove is a large, well designed heat source perfect when you need to heat a large area. This cast iron stove is designed by the well-known, english design company, Studio Levien. The stove has an additional side door for convenient loading.

A classic Morsø design, this cast iron beast will watch over your home like a tame dragon. An optional outside air kit is available for this model.

Heats up 90 - 210 m<sup>2</sup>



Morsø 1630 has a completely traditional stove style, with its fine large door with curved glass, helping to emphasise the cosiness and create a romantic look. The stove was designed at Morsø in 1985 and has always been one of the more popular styles. The **Morsø 1630** has a nostalgic look with added charm, making it ideal for older homes or country homes.

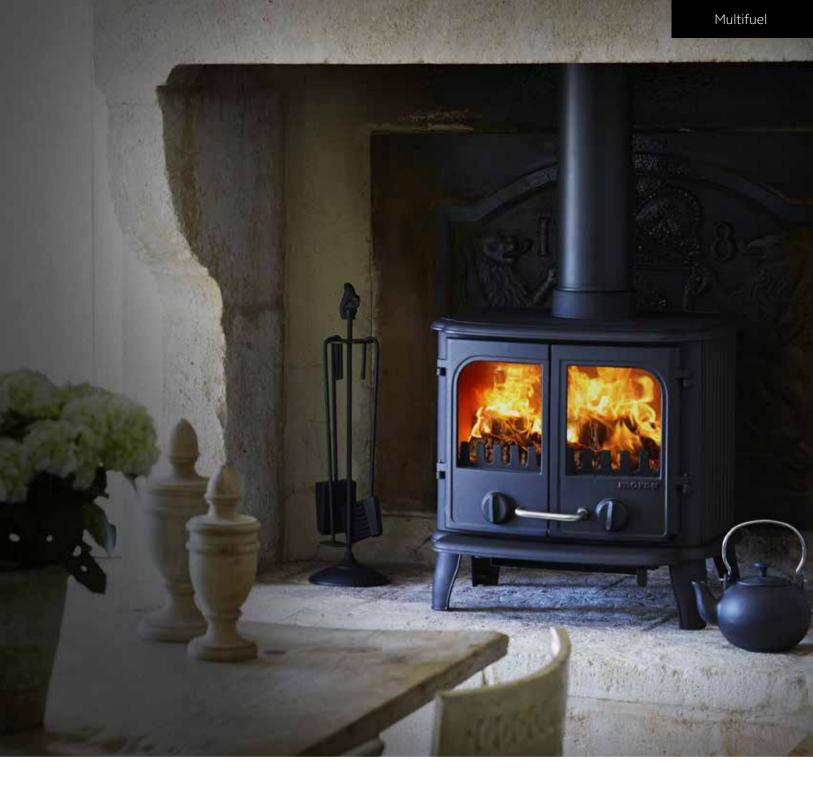
Heats up 60 - 150 m<sup>2</sup>



he Morsø 7110 wood stove , like all Morsø cast iron stoves, has a very large glass panel without any interfering bars and a superior air wash system to keep the glass clean for an unobstructed view of the fire. Designed with Scandinavian simplicity, the Morsø 7110 with sharp edges and straight lines are combined with classical American elements such as

the horizontal design and distinct profiles in the top and bottom plates. Whether you have a contemporary-designed home or a classical one, the **Morsø 7110** will seamlessly blend in to make your home cozy and warm.

Heats up 60 - 135 m<sup>2</sup>



Nostalgic look, glowing with English charm. The cast-iron stove, which is very spacious and effective, was the creation of the English designers, Queensbury Hunt. Together with the English designers, we have created a powerful stove, which is a true representative of the proud Morsø tradition. The Morsø

**2100**-series has an extra wide combustion chamber, allowing the use of large-sized fuel. At the same time, the width of the doors facilitate large glass windows, allowing you to gaze at the slow crackling fire.

Heats up 60 - 150 m<sup>2</sup>



We designed the **Morsø 3440** stove together with the well-known, English design company, Queensbury Hunt Levien, retaining the classic Morsø lines and stylish look, while also integrating an advanced combustion system. The wide

door with large stove glass provides a wonderful view of the flames, helping create both mood and heat in the home.

Heats up 60 - 120 m<sup>2</sup>





The **Morsø 3100** series incorporates the best from the classic Morsø design, but takes advantage of the latest combustion principles.

Efficient and environmentally friendly multi-fuel stoves The 3112 is equipped with riddling grate and ashpan, making it easy to remove ash and

clean the stove. It is manufactured using the latest combustion principles with tertiary air supply and meet the most stringent environmental requirements. It can be fired with wood, briquettes or approved smokeless fuel and is suitable for heating areas of up to 75 cubic metres.







# **2B CLASSIC**

No past – no future. At the beginning of the 1930s, the sculptor, Constantin Sørensen, created this impressive radiant stove, featuring Morsø's well-known decoration of squirrel and oak leaves. Then, as today, the **Morsø 2B Classic** is in great demand, and with its almost stately appearance, the stove is perfect for patrician and farm style homes.

We have completely updated the combustion technology in the **Morsø 2B Classic**, so that it now meets today's stringent environmental requirements. There's almost no better way to have a fire than with the **Morsø 2B Classic**.

Heats up 60 - 120 m<sup>2</sup>



# S50-40

At Morsø, our philosophy is to create the optimum combination of design, quality and materials. The Morsø S range is a convincing example of this. We have developed a range of quality, steel wood-burning stoves with a focus on design. The style is light, elegant and very Scandi-

navian in expression. And to preserve a touch of our »roots«, the new stoves also contain an element of cast iron. All Morsø S variants are sold with a 5-year guarantee,

Heats up 45 - 135 m<sup>2</sup>



# **DB15**

Morsø has been at the forefront of stove design and technology for 160 years and the launch of the DB15 is no exception.

A truly functional stove capable of a whole house heating solution with the unmistakable spirit and style of Morsø The Morsø DB15's environmental

credentials are ideal for any home striving to reduce its carbon impact. Capable of 9kW to water and 6kW to the room the DB15 is a DEFRA approved stove for use in smoke control areas.

Heats up 60 - 135 m<sup>2</sup>





A steady beating heart. The **Morsø 1400** is the quintessence of a charming stove. It represents what was the heart of many a home, what we know and remember from our childhood. The combustion technology of these classic stoves have since then been further developed and improved so that harmful particles and surplus gases are burnt off. That's why, today, the stoves fulfil the strictest environmental requirements and also bear the Nordic Swan Eco-label. Despite all improvements in technology there are some details which remain timeless and a sign of quality, so Morsø's caracteristic squirrel can still be found on the sides. It also available with contemporary ribbed sides.

#### Heats up 45-105 m<sup>2</sup>





1412



1416

1442 - ribbed





1446

1448



# 1410

Morsø 1410 is a classic radiant multi-fuel stove that will quickly and efficiently heat small rooms. It is a traditional stove decorated with Morsø's classic squirrel relief on both sides. Wood burning stove for small rooms.

The Morsø 1410 is a small universal cast-iron

stove that can be used with different types of fuel: wood, briquettes, and smokeless fuel. It is perfect for small homes, holiday homes, narrowboats etc. with smaller heating... popular styles.

Heats up 45 - 105 m<sup>2</sup>





# 1430 / 1435

Morsø 1430 Squirrel is a small but perfectly formed multi-fuel stove. It comes with a stayclean glass, convenient ashpan. It is easy to see why the Morsø 1400 Squirrel Series is the most popular small cast iron stove in Britain. Its rated output of 4.6 kW makes the 1430 Squirrel ideally suited for small and medium sized rooms and

makes a lovely addition to any home.

The Morsø 1430 Squirrel comes with the option of squirrel or ribbed sides and is also fitted with bottom and rear heat shield.

Heats up 45 - 105 m<sup>2</sup>







S11-40



S11-43



S11-90

# THE Ø-SERIES

The Ø Collection has been produced to meet the exacting standards of today's modern world. Style and function is the main philosophy behind the design, with special emphasis on simple operation and environmental impact. All three models capture the contemporary integration af steel and cast iron. The Ø collection uses our state of the art airwash system to allow you perfect viewing of the dancing flames through the large windows.

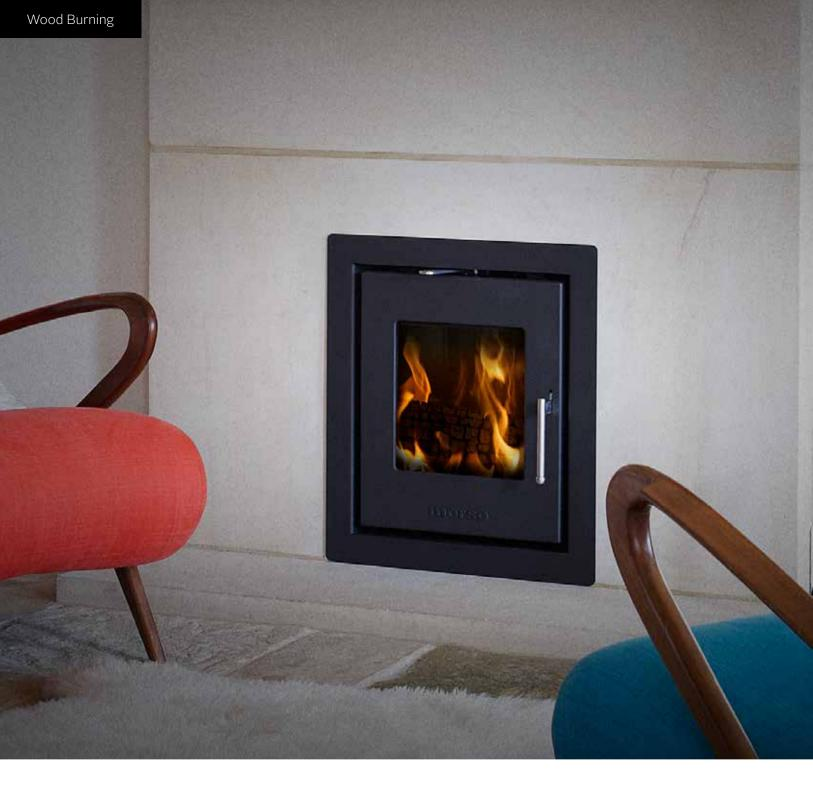
Ø4 Heats up 45 - 105  $m^2$ Ø6 Heats up 60 - 120  $m^2$ 08 Heats up 60 - 150  $m^2$ 









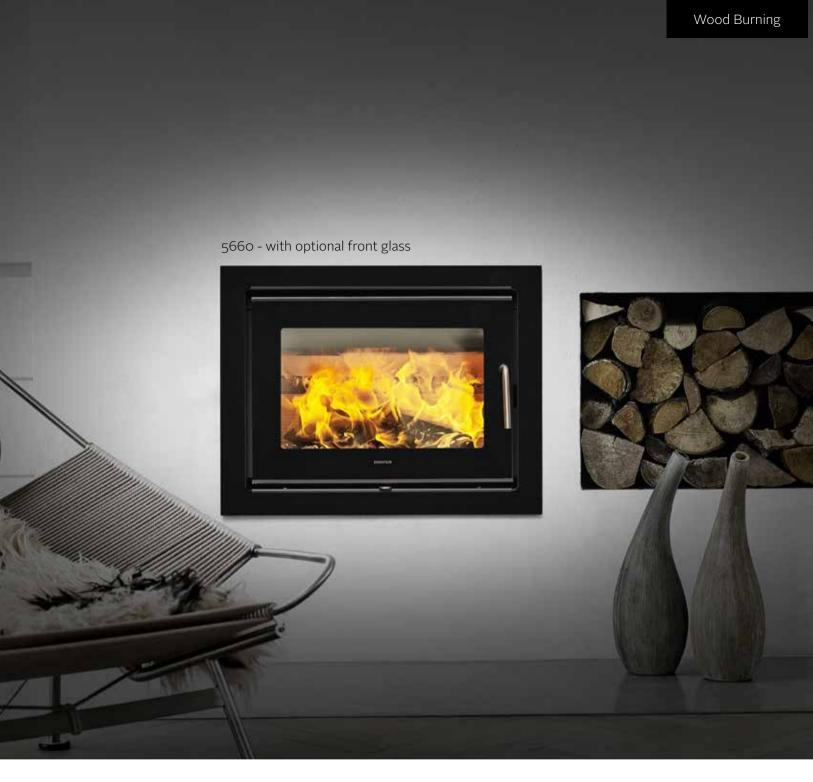


# **S81**

**The Morsø S81** is a different and exciting insert, specially designed for smaller rooms. This stylish fireplace stands out for its modern appearance, in which steel and cast iron complement each other to best effect.

The stove door is in the well known Morsø quality cast iron, while the surrounding frame is available in dark anthracite grey or brushed steel.

Heats up 30 - 75 m<sup>2</sup>



# 5660

**The Morsø 5660** is an advanced and modern insert fireplace, that has an advanced combustion system supplied with tertiary air, enabling the stove to comply with the requirements for environmentally-conscious heating.

The fireplace has an extra large combustion chamber which can accommodate wood logs up to 58 cm. The insert in available with or without a glass front.

Heats up 60 - 120 m<sup>2</sup>

5660 without optional front glass









# **S80-90**

The Ø Collection has been produced to meet the exacting standards of today's modern world. Style and function is the main philosophy behind the design, with special emphasis on simple operation and environmental impact. All three models capture the contemporary integration af steel and cast iron. The Ø collection uses our state of the art airwash system to allow you perfect viewing of the dancing flames through the large windows.

Heats up 75 - 135 m<sup>2</sup>



# P30/P31

With a stylish CO2 neutral pellet stove Morso Denmark now offers comfort and low energy winter warmth. Simply empty a sack of wood pellets into the pellet feeder of the stove, sit back and enjoy the warming flames. Morso's new pellet stove can burn through the day and long into the night.

Whether the pellet stove is a main or backup source of heat, or if the stove is the focal point for the family to gather through winter, the Morso P30 is a unique, practical and environmentally friendly choice.

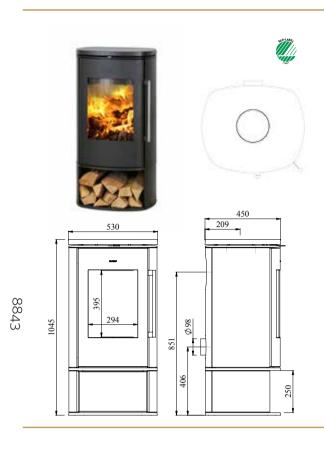
Heats up 35 - 120 m<sup>2</sup>



# P50/51

The pellet stoves P50 and P51 are based on the virtues of the classic wood burning stove. The sides of these pellet stoves are made from cast Iron, a material that remains the best when it comes to emitting heat into a room. At the same time, the ribbed and gently curved shape takes it shape from the classic Morso stoves that have for centuries set the standards for wood burn-

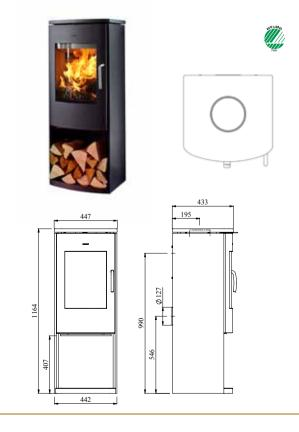
ing stoves and even longer for traditional heating stoves. The extended use of cast iron in the P50 and P51 brings them closer in design to the traditional Morso stove. A pellet stove that mirrors the traditional wood burning stove is unique in the market.



#### EN 13240 and Norwegian approved

Rated output       6,3 kW         Log length       30 cm         Weight       .192-201 kg
Efficiency net/gross:
internal ø
Clearance to Combustibles
Top
Sides
Rear
Soft Furniture
Optional outside air kit available

# **8200-SERIES**



#### EN 13240 and Norwegian approved

Height 8229: 1485 mm

Height 8842: 1045 mm Height 8848: 1133 mm

Rated output       6,3 kW         Log length       30 cm         Weight       117-194 kg         Efficiency net/gross:       80.5/73.3%
Flue outlet, rear and top option internal ø
Clearance to Combustibles
Top
Sides       500 mm         Rear       150 mm
Soft Furniture
Optional outside air kit available

Rated output	W
Log length	m
Weight	kg
Efficiency net/gross:	3%
Flue outlet, rear and top option internal ø	ım
Clearance to Combustibles	

Optional outside air kit available

Height 8140: 869 mm Height 8141: 869 mm



# **7900-SERIES**

EN 13240 and Norwegian approved

Rated output       7,3 kW         Log length       33 cm         Weight       152-189 kg         Efficiency net/gross:       79/71,9%
Flue outlet, rear and top option internal Ø
Top       500 mm         Sides       700 mm         Rear       125 mm         Soft Furniture       900 mm

Optional outside air kit available

Height: 7940: 1032 mm Height: 7948: 1157 mm Height: 7990: 1357 mm





EN 13240 and Norwegian approved

Log length	136-156 kg
Flue outlet, rear and top option internal ø	. 150 mm
Top	. 600 mm
Sides	. 500 mm
Rear	. 150 mm
Soft Furniture	1200 mm

Optional outside air kit available

Height 7644: 1035 mm Height 7648: 1012 mm

# **7400-SERIES**



EN 13240 and Norwegian approved

Rated output	23 cm 105-116 kg
Flue outlet, rear and top option internal Ø	.125/150 mm
Clearance to Combustibles	

Optional outside air kit available

Height 7442: 997	mm
Height 7443: 997	mm
Height 7448: 997	mm
Height 7449: 1112	mm
Height 7470: 696	mm
Height:7493: 1118	mm

#### EN 13240 and Norwegian approved

Rated output	5 kW
Log length	30 cm
Weight	100-113 kg
Efficiency net/gross:	. 80.1/72.9%

Flue outlet, rear and top option

Clearance to Combustibles

 Top
 .600 mr

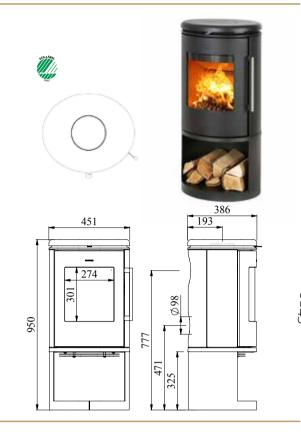
 Sides
 .400 mr

 Rear
 .150 mr

 Soft Furniture
 .900 mr

Optional outside air kit available

Height 6848: 950 mm

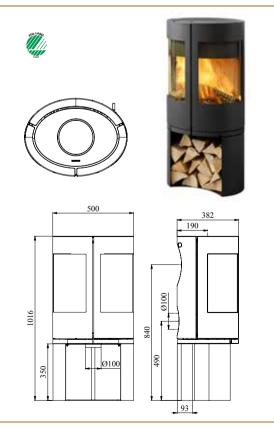


# **6600-SERIES**

EN 13240 and Norwegian approved

Rated output       4-9 kW         Log length       .35 cm         Weight       140 kg         Efficiency net/gross:       80/72.8%
Flue outlet, rear and top option internal ø
Clearance to Combustibles
Top
Sides
Rear
Soft Furniture

Optional outside air kit available





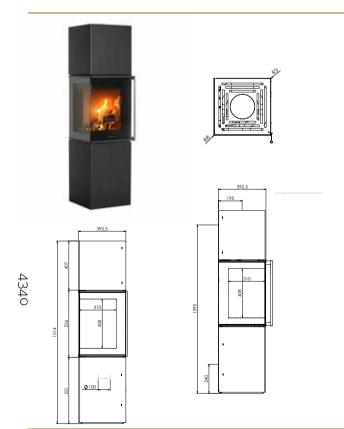
N 13240 and Norwegian approved

Log length       30 cm         Weight       105-112 kg         Efficiency net/gross:       80.1/72.9%
Flue outlet, rear and top option internal Ø
Clearance to Combustibles
Top
Sides
Rear
Soft Furniture

Optional outside air kit available

Height 6141: 850 mm Height 6143: 947 mm Height 6148: 950 mm

# 4340



N 13240 and Norwegian approved

Weight
Flue outlet, rear and top option internal ø
Clearance to Combustibles
$Top \ldots \ldots xxx  mm$
Sides
Rear
Soft Furniture

Optional outside air kit available

#### EN 13240 and Norwegian approved

Optional outside air kit available

Rated output       .9         Log length       .5         Weight       .2         Efficiency net/gross:       .74/	55 cm 20 kg
Flue outlet, rear and top option internal Ø	o mm
Top	o mm
Sides	
Rear	o mm
Soft Furniture	o mm



# 7110

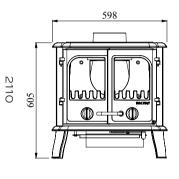
#### EN 13240 and Norwegian approved

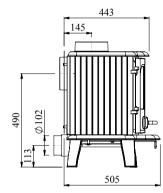
Rated output       5,4 kW         Log length       40 cm         Weight       140 kg         Efficiency net/gross:       75,5/68,7%
Flue outlet, rear and top option internal ø
Clearance to Combustibles         Top       500 mm         Sides       500 mm         Rear       300 mm         Soft Furniture       1000 mm
Optional outside air kit available









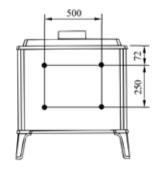


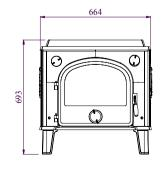
#### EN 13240 and Norwegian approved

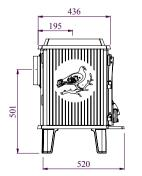
Rated output
Log length40 cm
Weight
Efficiency net/gross:
Flue outlet, rear and top option internal ø
Clearance to Combustibles
Top
Sides
Rear
Soft Furniture

# 1630









#### EN 13240 and Norwegian approved

Rated output       10,5         Log length       40         Weight       122         Efficiency net/gross:       74/64	cm 2 kg
Flue outlet, rear and top option internal ø	mm
Optional boiler for Morsø 1630 Dove: 34000 BTU Tappings locations: Horizontal centreline500 From top to centreline72 Vertical centreline250	mm
Clearance to Combustibles       .600         Top       .600         Sides       .550         Rear       .800         Soft Furniture       .800	mm mm

#### EN 13240 and Norwegian approved

Rated output       .6,5 kW         Log length       .36 cm         Weight       .100 kg         Efficiency net/gross:       80,1/72,9%
Flue outlet, rear and top option internal Ø
Clearance to Combustibles
Top
Sides
Rear
Soft Furniture

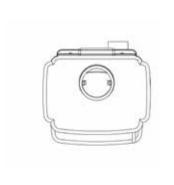


# 3440

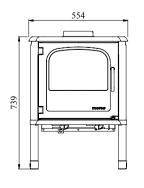
EN 13240 and Norwegian approved

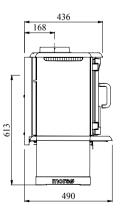
Optional outside air kit available

Rated output	36 cm 116 kg
Flue outlet, rear and top option internal ø	155 mm
Top	350 mm
Soft Furniture	800 mm





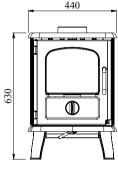


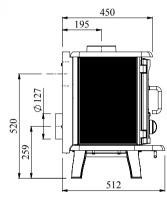


3440









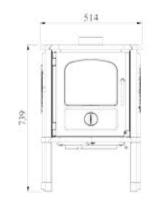
#### EN 13240 and Norwegian approved


Rated output
Log length
Weight
Efficiency net/gross:
Flue outlet, rear and top option
internal ø
Clearance to Combustibles
Top
Sides
Rear
Soft Furniture

\*Optional outside air kit available (to use stove as woodburner only)









#### EN 13240 and Norwegian approved

(to use stove as woodburner only)

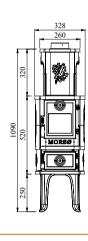
Rated output       5 kW         Log length       32 cm         Weight       120 kg         Efficiency net/gross:       .81/73,7%
Flue outlet, rear and top option internal Ø
Clearance to Combustibles
Top
Sides
Rear
Soft Furniture
*Optional outside air kit available


# **2B CLASSIC**

#### EN 13240 and Norwegian approved

Rated output Room* .8 kW Log length50 cm Weight105 kg Efficiency net/gross
Flue outlet, rear and top option internal Ø
Clearance to Combustibles Sides





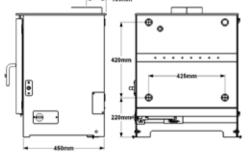


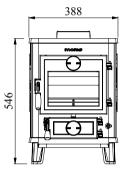
# **DB15**

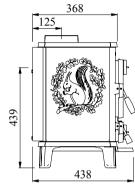
#### EN 13240 and Norwegian approved

Rated output       .6,5 kW         Log length       .36 cm         Weight       .100 kg         Efficiency net/gross:       .80,1/72,9%
Flue outlet, rear and top option internal ø
Clearance to Combustibles
Top
Sides
Rear
Soft Furniture 800 mm









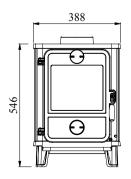
#### EN 13240 and Norwegian approved

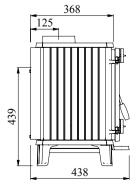
Rated output		 28 cm 70 kg
Flue outlet, rear and top option		 125 mm
Optional boiler for Morsø 1410 S Tapping locations: Horizontal centreline		 230 mm
From top to centreline Vertical centreline		 74 mm 228 mm
Clearance to Combustibles		
Top		
Rear		
Soft Furniture		
Leg: 100 mm - Options on leg	g: 150 mm/250 mm	





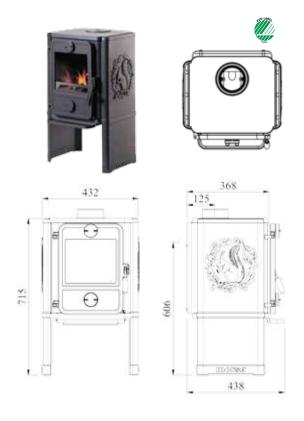






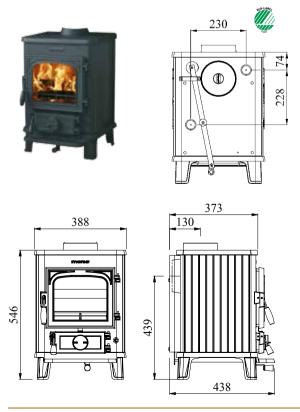
#### EN 13240 and Norwegian approved

Rated output       5 kW         Log length       28 cm         Weight       70 kg         Efficiency net/gross:       74.6/67.9%
Flue outlet, rear and top option internal ø
Clearance to Combustibles
Top
Sides
Rear
Soft Furniture700 mm



EN 13240 and Norwegian approved

Rated output       5 kW         Log length       28 cm         Weight       70 kg         Efficiency net/gross:       74,6/67,9%
Flue outlet, rear and top option internal Ø
Clearance to Combustibles
Top
Sides
Rear
Soft Furniture

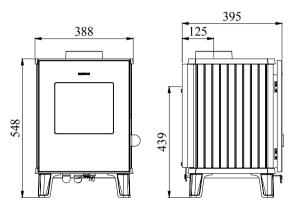


EN 13240 and Norwegian approved

Rated output       4,6 kW         Log length       28 cm         Weight       75 kg         Efficiency net/gross:       .71/68%				
Flue outlet, rear and top option internal ø				
Optional boiler for Morsø 1430/35 Squirrel: 8000 BTU Tapping locations: Horizontal centreline 230 mm From top to centreline 74 mm Vertical centreline 228 mm Tapping diameter 1" BSP				
Clearance to Combustibles Top				
Leg: 100 mm - Options on leg: 150 mm/250 mm				





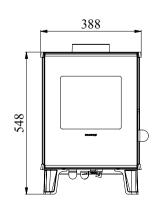


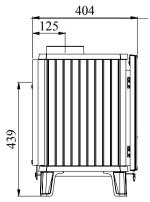
#### EN 13240 and Norwegian approved

Rated output
Log length
Weight
Efficiency net/gross:
Flue outlet, rear and top option
internal ø
Clearance to Combustibles
Top
Sides
Rear
Soft Furniture
* insulated flue









#### EN 13240 and Norwegian approved

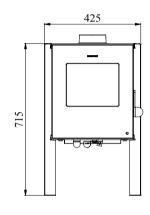
Rated output
Flue outlet, rear and top option internal ø
Top
Sides
Rear
Soft Furniture

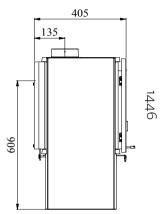
#### EN 13240 and Norwegian approved

Rated output
Log length
Weight
Efficiency net/gross:
Flue outlet, rear and top option
internal ø
Clearance to Combustibles
Top
Sides
Rear
Soft Furniture
* insulated flue





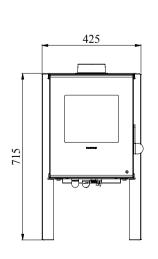




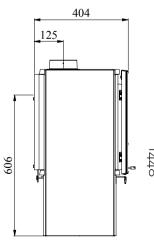
#### EN 13240 and Norwegian approved

Rated output       .4 kW         Log length       .28 cm         Weight       .94 kg         Efficiency net/gross:       .78,4/71,3%
Flue outlet, rear and top option internal ø
ordarance to compactioned
Top
Sides
Rear
Soft Furniture

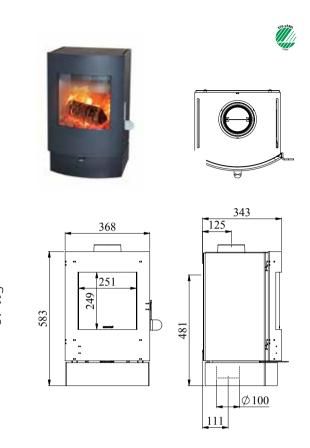








## S11-SERIES



#### EN 13240 and Norwegian approved

Rated output	25 cm 61 kg
Flue outlet, rear and top option internal ø	5 mm
Top       600         Sides       320         Rear       240         Soft Furniture       700	mm mm

Optional outside air kit available



251

585

# 343 483 Ø 100 111

#### EN 13240 and Norwegian approved

Rated output		 	4 kW
Weight		 	61 kg
Efficiency net/gro	oss:	 	83/75,5%
Flue outlet, rear a	and top option		

Clearance to Combustibles

Soft Furniture.....700 mm

Optional outside air kit available

#### EN 13240 and Norwegian approved

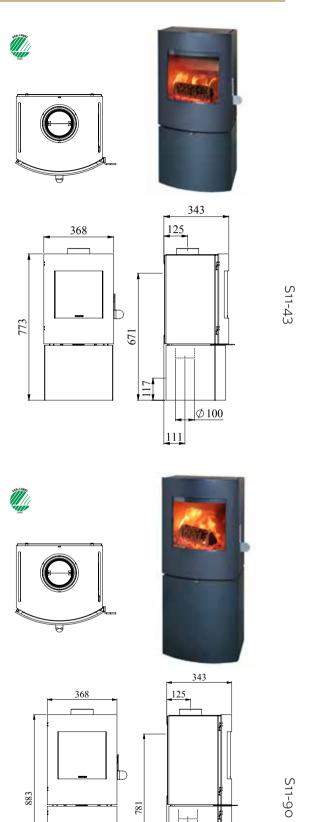
Rated output       .4         Log length       .25         Weight       .6         Efficiency net/gross:       83/75	cm 1 kg
Flue outlet, rear and top option internal ø	mm
Clearance to Combustibles	
Top	mm
Sides	mm
Rear	mm
Soft Furniture	mm

#### Optional outside air kit available

EN 13240 and Norwegian	approved
------------------------	----------

Optional outside air kit available

Rated output	 	 25 cm 73 kg
Flue outlet, rear and top option internal ø	 	 125 mm
Top	 	 300 mm



115

111

Ø100

04



#### EN 13240 and Norwegian approved

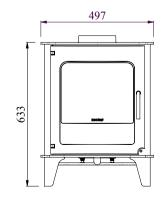
Ra	ed output	.VV
Lo	length	m
W	ght	kg
Ef	iency net/gross:	3%
Fl	outlet, rear and top option	
in	mal ø	ım
	rance to Combustibles	
To		ım
Si	s	ım
Re	<sup>-</sup>	ım
Sc	Furniture	ım

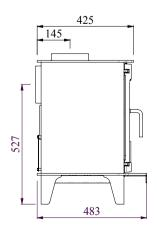


431









#### EN 13240 and Norwegian approved

#### EN 13240 and Norwegian approved

Optional outside air kit available

Rated output										50 cn 130 k	n
Flue outlet, rear and top option internal ø									. 15	55 mn	n
Top									. 60 . 70	o mn	n n

# 633


# **S50**

508

_ N I	and Norwegian	
FN 12240	and Norwegian	annroved

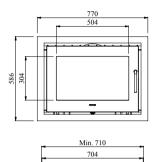
Rated output
_og length
Weight
Efficiency net/gross:78,4/71,3%
Flue outlet, rear and top option nternal ø
Clearance to Combustibles
Гор
Sides
Rear
Soft Furniture

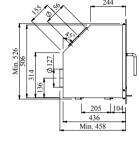
Optional outside air kit available



# 5660





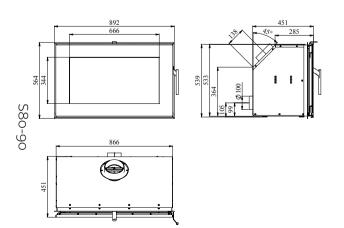


Log le Weig	d output . ength ht ency net/g	 		 		 							58 12	3 cn 5 k	n
	outlet, real nal ø					 							150	mn	า
	ance to Co	 	-	 		 	 					. 4	100	mn	n
From	Floor	 		 		 			 			. 3	300	mn	า

Accessories: Extra front glass

# S80-90

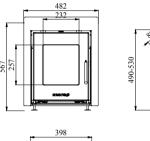


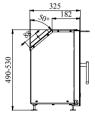


Rated output       8 k²         Log length       67 c         Weight       124 k²         Efficiency:       77.6	m kg
Flue outlet, rear and top option internal ø	m
Clearance to Combustibles	
Sides	m
Rear	m
From Floor	m

Rated output 4 kW Log length	ĺ
Flue outlet, rear and top option internal ø	
Clearance to Combustibles Sides	
From Floor	

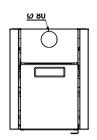


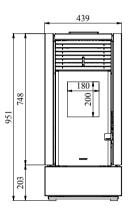












P31

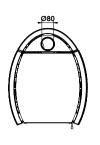


Rated output	7 KVV
Reduced output	
Efficiency	
Heats up to	35-120 m <sup>2</sup>
Fuel, wood pellets ø	6 mm
Electrical Usage (W) - max	
Clearance to Combustibles Sides	

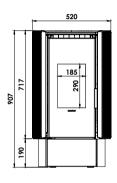



Rated output
Reduced output
Efficiency
Heats up to
Fuel, wood pellets ø
Electrical Usage (W) - max
Clearance to Combustibles
Sides
Rear

Rated output
Reduced output
Efficiency
Heats up to
Fuel, wood pellets ø
Electrical Usage (W) - max
Clearance to Combustibles
Sides
Rear







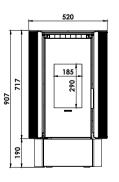


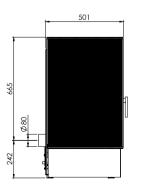
0

Rated output
Reduced output
Efficiency
Heats up to
Fuel, wood pellets ø
Electrical Usage (W) - max
Clearance to Combustibles
Sides
Rear 25 mm










P51

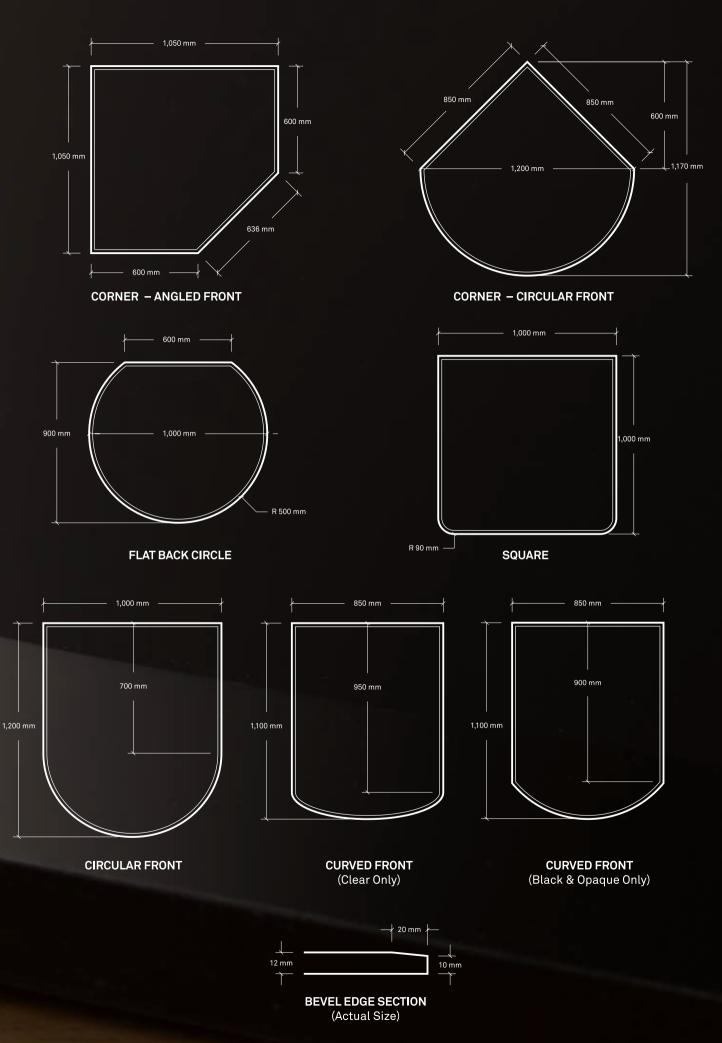
75

### **ENVIRONMENTALLY FRIENDLY COMBUSTION**










## **FINISHES**





Square Clear, Opaque & Black





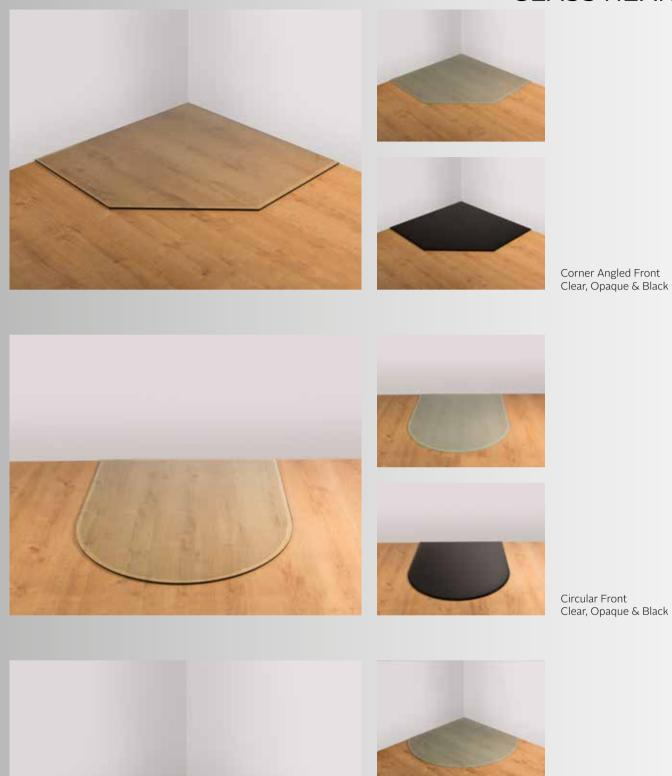
Flat Back Circle Clear, Opaque & Black





Curved Front Clear, Opaque & Black

# **GLASS HEARTHS**



Corner Circular Front Clear, Opaque & Black

### ORIGINAL ACCESSORIES

# CURVA FIRE TOOLS CURVA POKER



Morsø round Fire Wood Buckets are made in a simple design painted with a mat black powder coating, with a small Morsø logo on the side.

Large: H x Ø: 34 x 45 cm. Small: H x Ø: 32 x 40 cm.



MORSØ CAST IRON HUMIDIFIER

Morsø cast iron kettles are available in two sizes, 2.0 liter or 4.5 liter. Made of enameled cast iron.



MORSØ FIREWOOD BOX

Height x Width x Length: 30 x 38 x 45 cm. Morsø Canvas Wood Carrier is included.

### CURVA

With "CURVA", Morsø has created a functional and aesthetically beautiful piece that encompasses all the fire tools in such a way that each product in the series has its own function, and nothing is superfluous.



MORSØ MOISTURE METER

Ensures that wood fuel has the correct moisture content thus maximizing fuel combustion and fuel efficiency.



CLASSIC FIRE TOOLS

The classic Morsø, with the Morsø squirrel. Height: 69 cm.



MORSØ CANVAS WOOD CARRIER

Made of black canvas and has sturdy wooden handles.



MORSØ DUSTPAN & BROOM

The dustpan is 20 cm wide and functionally executed with ergonomic rubber handles.



COMPLETE FIRE TOOLS

Complete Fireplace Tool Set is very well thought out and has clean lines, making it a perfect companion to Morsø's minimalist stoves. The tools are made of quality materials with comfortable rubber grips. H: 40 x W: 20 x D: 10,7 cm.



FLUE GAS THERMOMETER


The Morsø flue gas thermometer is attached to the flue pipe with a magnet and is used to measure the temperature of the smoke in the flue pipe right above the stove.



### MORSØ ASH AND STORAGE BUCKET

This four gallon bucket comes with a tight fitting lid to ensure containment of ashes until all embers are put out.

Height x Diameter 37 x 30 cm.



### MORSØ CAST IRON TRIVET

Made with high quality cast iron, the Morsø Trivet is 19 cm in diameter and has a mattblack enameled coating. Two different Morsø trivets are available.



### LOOP LOG RING AND FIRE TOOL SET

The Morsø loop Log Ring incorporates a soft rubber handle for carrying comfort and a soft rubber mat\tray. Dimensions: Mat: 62 cm x 38 cm. Loop: ø 50 cm



**ORIGINAL ACCESSORIES** 

### **ASSEMBLY & MAINTENANCE**

Owning a stove is a commitment and you must take care of your Morsø stove if you want it to last a long time. In this regard we advice you to use only genuine Morsø materials for installation and regular maintenance.



### MORSØ LEATHER GLOVE

MORSØ CHILD GUARD

Length: 70 x 110 x 110 cm.

This protective glove is made of thick leather. The gloves are available for both left and right hand.

Efficient and elegant, this superb-

ly constructed Morsø accessory

is equipped with two side panels

and wall fittings. Height x Width x



### MORSØ CONFORM FIRE TOOLS

Morsø Conform Fire tools, designed by Karsten Aagaard are a modern version of the Morsø Classic Fire tools and consist of a brush, shovel and poker.



### MORSØ ELLIPSE FIRE TOOLS

The Morsø Ellipse Fire Tools consist of a brush, shovel and poker which also doubles as a blowpipe, all contained in a bucket. The bucket can also be used to store gloves, matches and firestarters.

When cleaning your stove the bucket can be used to remove ashes. The blowpipe function of the poker is ideal when you need extra air when lighting the stove.



### SIMPLICA HUMIDIFIER

The glossy stainless steel handle contrasts to the black enameled cast iron and the grip made of solid rubber makes it safe and comfortable when moving the humidifier under all conditions. Content 1,5 l.





# The definition of hygge

